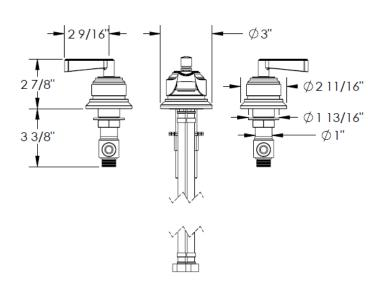
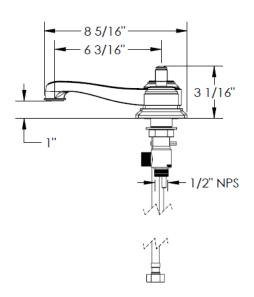
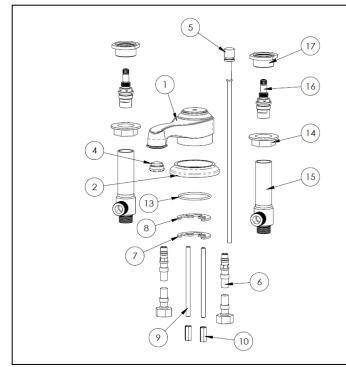
FEATURES

- ¼ turn washerless ceramic disc valve cartridges
- Flexible hose connection for 8" to 16" spread installations
- Flow rate 1.5 gpm (5.7 lpm) maximum flow rate
- Solid brass construction
- Listed by IAPMO, CSA, NSF, and other municipalities

- Warranty:
 - Limited lifetime warranty (residential use)
 - o One year (commercial use)
- Shipping weight (lbs.) 10
- Shipping dimensions (in.): 29x12x4



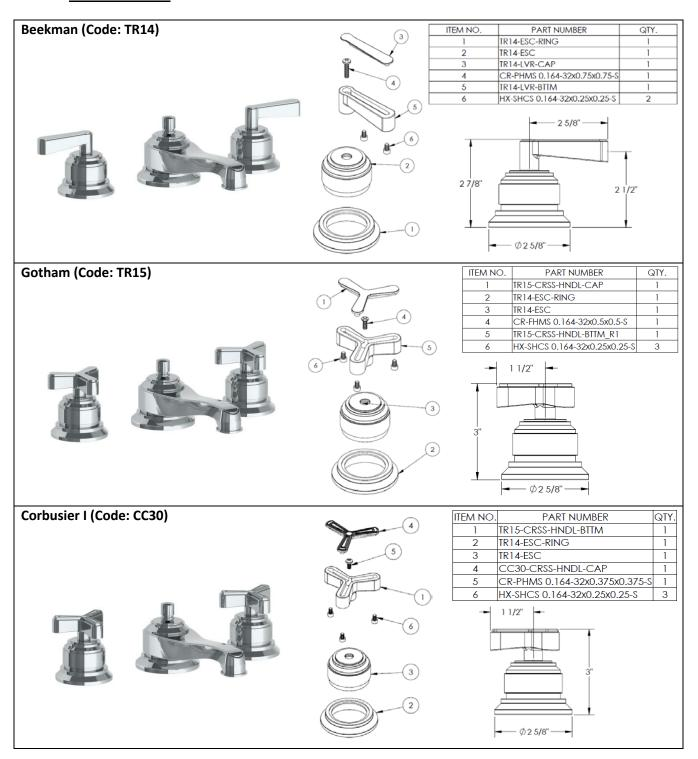


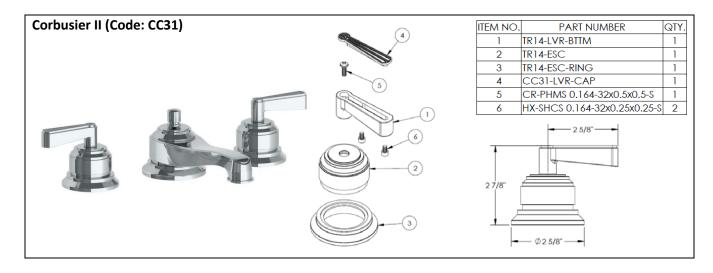


ITEM NO.	PART NUMBER	QTY.
1	29-2-SPT	1
2	29-2-BASE-RING	1
4	NEOPERL CACHE JR PCA	1
5	KB-292	1
6	SPPLY-HOSE-0.5-14-NPS	2
7	SPT-MNTNG-KIT-2-WSHR	1
8	SPT-MNTNG-KIT-2-RBBR- WSHR	1
9	SPT-MNTNG-KIT-1- SCRW	2
10	SPT-MNTNG-KIT-1-NUT	2
13	AS568 - 133	1
14	142-LOCK-NUT	2
15H/15C	SS-502 Valve Body	2
16H/16C	SS-502 Cartridge	2
17	L4-TOP-LOCK-NUT	2

WATERMYRK

HANDLE TRIMS





IMPORTANT INSTALLATION INFORMATION

- USE TEFLON TAPE OR PIPE SEALANT FOR THREADED CONNECTIONS
- DO NOT USE PLUMBER'S PUTTY ON ANY OF THE BRASS COMPONENTS
 This will cause the finish to tarnish and void the warranty. A non-corrosive Alkoxy Silicone is recommended.
- DURING SWEATING OF LINES DO NOT OVERHEAT CASTING
 Overheating may cause damage to internal mechanism
- COPPER ADAPTORS MAY BE REQUIRED TO COMPLETE YOUR INSTALLATION

For technical support, please call 718-257-2800

Rev. 1/1